# PLUGMOLD<sup>®</sup> 2000 SERIES<sup>™</sup>

## **Plugmold 2000 Series Ordering Information (continued)**

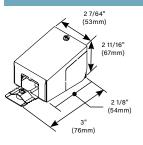
## 2009 Ground Clamp (Galvanized)



Connects equipment grounding conductor to provide an additional ground to raceway.

How 2009 is used.

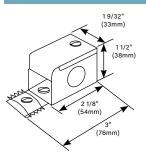
## 2010A3 Entrance End Fitting



PART NUMBERS: V2010A3 (Ivory) WH2010A3 (White) G2010A3 (Gray) BK2010A3 (Black)

Offers larger capacity than V2010A2. 1/2" trade size KOs on end, each side and bottom. 3/4" trade size KOs on bottom and rear. Includes ground screw.

## 2010A2 Entrance End Fitting



PART NUMBERS: V2010A2 (Ivory) WH2010A2 (White) G2010A2 (Gray) BK2010A2 (Black) S2010A2 (Stainless Steel)

Smallest entrance end fitting for connecting Plugmold 2000TR Series with 1/2" trade size conduit and armored cable connectors. 1/2" trade size KOs on end, each side and bottom. Includes ground screw.

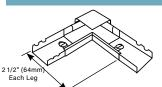
## **Blank End**



PART NUMBERS: V2010B (Ivory) WH2010B (White) G2010B (Gray) BK2010B (Black) S2010B (Stainless Steel)

Closes off open end of 2000 Series Raceway.

#### 90° Flat Elbow



PART NUMBERS: V2011 (Ivory) WH2011 (White) G2011 (Gray) BK2011 (Black) S2011 (Stainless Steel)

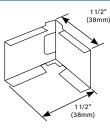
Right angle turns on same surface. Cover stop permits neat butting of 2000C Cover. Two couplings furnished.



1 1/2" (38mm PART NUMBERS: V2015 (Ivory) WH2015 (White) G2015 (Gray) BK2015 (Black)

Branches raceway at right angles. Couplings furnished.

## 2017TC Internal Corner Coupling



Furnished with one fiber bushing. 2017TC 2017T



1. 2017TC used as a corner coupling.

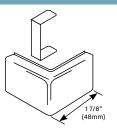
2000F

2000B 2. 2017TC used as a corner coupling and a

er coupling.

#### as a corner coupling and a straight-through fitting.

### **External Elbow Cover**



Corner Gap

into place in

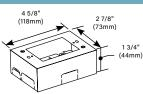
2018C.

Filler snapped

PART NUMBERS: V2018C (Ivory) WH2018C (White) G2018C (Gray) BK2018C (Black) S2018C (Stainless Steel)

Continues raceway runs around outside corner. Fills the gap when external corner is made by notching and bending the 2000 Base.

## Single-Gang Device Box



PART NUMBERS: V2048 (lvory) WH2048 (White) G2048 (Gray) BK2048 (Black) S2048 (Stainless Steel)

Cover has twistouts for 2000, 500 and 700 Series Raceways. Base has 1/2" trade size KO and rectangular KO for extension to wall box. Base has No. 10 threaded hole for ground connection.

444